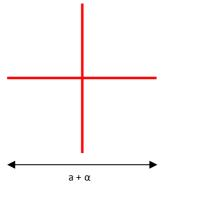
## **DE-R 248 Diffractive Optical Element**



- Element Number: DE-R 248
- Current Product Revision: D
- Description: Cross 37 @ 645
- Number of Spots on Line: 1051
- Substrate Material: Polycarbonate (PC)
- Size (Ø x Thickness): 8 x 1.2 mm
- Design Wavelengths: 645 nm
- Recommended Wavelength Range: 630-700 nm
- Minimum Recommended Beam Diameter: 1.5-2 mm

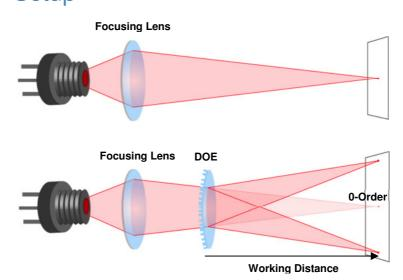
Within the recommended wavelength range, the zeroth order is not brighter than the rest of the cross. Pattern size and pattern angles and the intensity in the undiffracted central spot ('zero order intensity', see reverse page) will vary most with the wavelength.

Diffraction efficiencies given on this datasheet have been measured using elements of product revision D.

## Pattern Geometry and Diffraction Angles

Wavelength	Patttern Size @ 100 mm Distance	Pattern Angle
	а	α
450 nm	45 mm	26°
515 nm	52 mm	29°
532 nm	54 mm	30°
635 nm	66 mm	36°
650 nm	68 mm	37°
730 nm	77 mm	42°
780 nm	83 mm	45°
808 nm	87 mm	47°

Setup



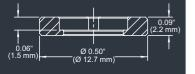
Laser diodes are the most common light source to be used with diffractive optical elements, but other laser light sources may also be used.

The DOEs are best used with collimated or convergent laser sources. The microstructure surface should be oriented towards the laser.

The 0-order spot is equivalent in size and shape to the original beam, but its power is attenuated.

#### MOUNTED VERSION

For testing or setups under laboratory conditions we offer a version mounted in 12.7 mm stainless steel frame for use with standard laboratory holders.





Ø 0.32" (Ø 8.0 mm)

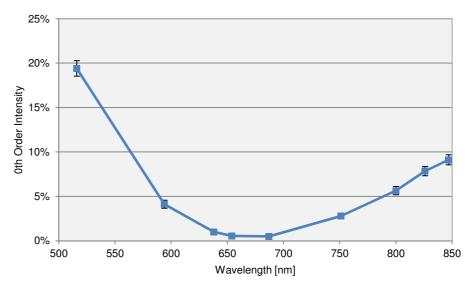
Thorlabs 8 mm steel lens adapter

### COLLIMATED / CONVERGING LASE

The laser can be collimated for long range use or converging for a fixed working distance. Please note that the size/thickness of each spot or line depends on the focusing of the laser.

# Diffraction Zero Order Intensity:

0-Order Intensity
19.4%
4.1%
1.0%
0.6%
0.5%
2.8%
5.7%
7.9%
9.1%



HOLOEYE Photonics AG Volmerstr. 1 12489 Berlin, Germany contact@holoeye.com www.holoeye.com



