51 mm (2") photomultiplier 7266B series data sheet



1 description

The 7266B is a 51mm (2") diameter, end window photomultiplier with blue-green sensitive high QE bialkali photocathode and 10 high gain, high stability, SbCs dynodes of linear focused design for good linearity and timing. It is a high QE version of the 9266B.

2 applications

- · any application requiring high QE
- x-ray and gamma-ray
- scintillation

3 features

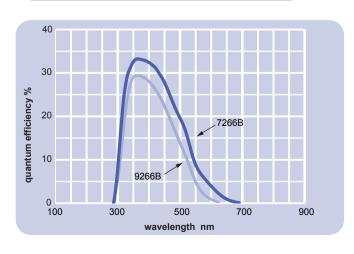
- · high QE photocathode
- good SER
- · high pulsed linearity
- · low rate effect

4 window characteristics

spectral range**(nm) refractive index (n _d)	290 - 680
K (ppm) Th (ppb) U (ppb)	300 250 100

^{*} note that the sidewall of the envelope contains graded seals of high K content
** wavelength range over which quantum efficiency exceeds 1 % of peak

5 typical spectral response curves

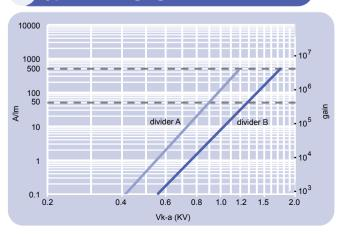


6 characteristics

photocathode: bialkali				
active diameter	mm		48	
quantum efficiency at peak	%		33	
luminous sensitivity	μ A/lm		120	
with CB filter		12	14	
with CR filter			14	
dynodes: 10LFSbCs				
anode sensitivity in divider A:				
nominal anode sensitivity	A/lm		50	
max. rated anode sensitivity	A/lm		500	4000
overall V for nominal A/lm	V		900	1300
overall V for max. rated A/lm	V		1150	
gain at nominal A/Im	x 10 ⁶		0.4	
dark surrent at 20 °C:	n 1		1	5
dc at nominal A/lm dc at max. rated A/lm	nA nA		10	5
dark count rate	S-1		2500	
pulsed linearity (-5% deviation)	3 '		2000	
divider A	mA		40	
divider B	mA		120	
rate effect (l _a for ∆g/g=1%):	μA		20	
magnetic field sensitivity:	μ			
the field for which the output				
decreases by 50%				
most sensitive direction	T x 10 ⁻⁴		1.3	
temperature coefficient	% °C ⁻¹		±0.5	
timing:				
multi electron rise time	ns		7	
multi electron fwhm	ns		12	
single electron rise time	ns		3	
single electron fwhm	ns		10	
transit time	ns		40	
weight:			100	
hard pin	g		130	
capped	g		130	
maximum ratings: anode current				100
cathode current	μA nA			100
gain	x 10 ⁶			4
sensitivity	A/Im			500
temperature	°C	-30		60
V (k-a) ⁽¹⁾	v	- 00		2000
V (k-d1)	V			300
V (d-d) ⁽²⁾	V			300
ambient pressure (absolute)	kPa			202

⁽¹⁾ subject to not exceeding max. rated sensitivity (2) subject to not exceeding max rated V(k-a)

typical voltage gain characteristics



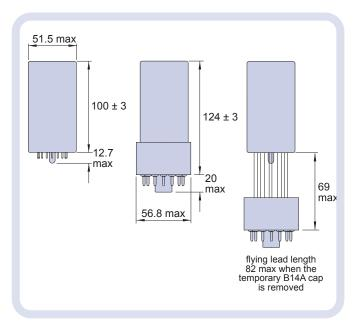
voltage divider distribution

					. d		l ₉ d		
F	4	2R	R	 R	R	R	R	R	Standard
E	3	2R	R	 R	2R	3R	4R	3R	High Pulsed linearity

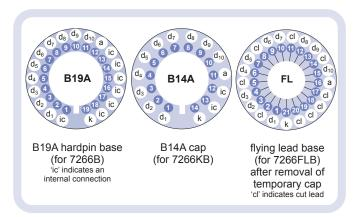
Characteristics contained in this data sheet refer to divider A unless stated otherwise.

external dimensions mm

The drawings below show the 7266B in hardpin format, the 7266KB with the B14A cap fitted and the 7266FLB in flying lead format with the temporary B14A cap fitted. The cap is attached as agreed with the customer.



base configuration (viewed from below)



Our range of B19A sockets is available to suit the B19A hardpin base. Our range of B14A sockets is available to suit the temporary B14A cap when the flying lead base variant is selected. Both socket ranges include versions with or without a mounting flange, and with contacts for mounting directly onto printed circuit boards.

ET Enterprises Limited 45 Riverside Way Uxbridge UB8 2YF United Kingdom tel: +44 (0) 1895 200880

fax: +44 (0) 1895 270873 e-mail: sales@et-enterprises.com web site: www.et-enterprises.com web site: www.electrontubes.com

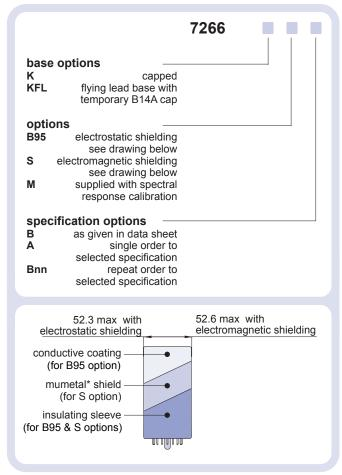
ADIT Electron Tubes

300 Crane Street Sweetwater TX 79556 USA tel: (325) 235 1418 toll free: (800) 399 4557 fax: (325) 235 2872

e-mail: sales@electrontubes.com

ordering information

The 7266B meets the specification given in this data sheet. You may order variants by adding a suffix to the type number. You may also order options by adding a suffix to the type number. You may order product with specification options by discussing your requirements with us. If your selection option is for a one-off order, then the product will be referred to as 7266A. For a repeat order, ET Enterprises Limited will give the product a two digit suffix after the letter B, for example B21. This identifies your specific requirement.



*mumetal is a registered trademark of Magnetic Shield Corporation

voltage dividers

The standard voltage dividers available for all variants of these pmts are tabulated below:

В	7266 KB				d ₆			d _e d		
C647A	C636A	C655A	2R	R	 R	R	R	R	R	
C647B	C636B	C655B	2R	R	 R	2R	3R	4R	3R	
C647C	C636C	C655C	150 V	R	 R	R	R	R	R	
C647D	C636D	C655D	150 V	R	 R	2R	3R	4R	3R	

 $R = 330 \text{ k}\Omega$

an ISO 9001 and ISO 14001 registered company

The company reserves the right to modify these designs and specifications without notion Developmental devices are intended for evaluation and no obligation is assumed for future manufacture. While every effort is made to ensure accuracy of published information the company cannot be held responsible for errors or consequences arising therefrom.

